





# Light and narrow skid steer loader.



first.green

# Fully electric, effortlessly portable<sup>\*</sup> and powerful.

Tailored to be hauled even on trailers with a limit of 3.5 tonnes.

# Cost effective, nearly no maintenance.

ELISE<sup>100</sup>

Returns

# Powered with technology.

Elise 700 is a lighter version of the Elise 900 skid steer loader, thanks to a lithium battery and light, narrow profile.

### **Battery endurance**



Dependant on use, conditions and configuration

### Hinge pin height



346mm higher reach than the competing average

### **Total width**



Ease of transport, improved mobility Lighter, narrower and surprisingly powerful

**Delivery on demand** 

Minimal maintenance 100% eco-friendly drive Lithium battery and narrower profile Fits to a basic personal vehicle tow trailer

**Chassis clearance** 



Allows off-road capabilities while still highly portable

### Remote control



15 m with smart app

### Number of charging cycles



Low level of degradation with high performance

### **Technical specs.**



GENERAL SPECIFICATIONS	
Rated load capacity	700 kg
Tipping load	1 400 kg
Minimum travel speed	0.15 km/h
Maximum speed	12-15 km/h
Maximum travel speed	12-15 km/h

MOTOR	
Electric engine type	3x Best Motor
Rated power	3x10 kW
Maximum power	3x27 kW
Maximum torque	3x160 Nm

#### **TUNE-UP YOUR MACHINE**

#### Options

- Air conditioning
- · Windowless cabin re-build set
- Hard-mounted display
- Rubber or steel track set for increased traction
- · Cable set pre-install for electric attachments
- Danfoss remote control
- Lifting points
- Set of wheel with universal tires, heavy terrain tires, smooth sufrace tires or solid tires
- Set of marking and accessories for road operation

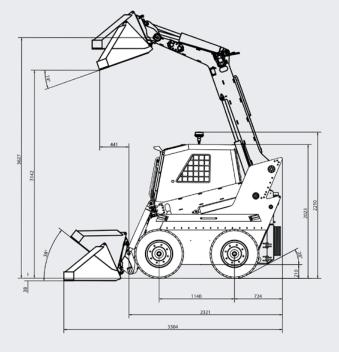
#### Standard features

- Lithium battery with capacity 280 Ah and fast charging capability
- External battery charger
- Electric heater
- Battery cover opening
- GPS module
- Apple / Android smartphone with control app
- Rear-view camera
- Left and right rear view mirrors
- Mandatory lightning
- Front work light

- Rear work lights
- Orange beacon light
- Travel alarm
- Emergency exit window
- Front roller sunshade
- Roof tinted glass
- · Windscreen wiper with washer
- Safety reinforced cab
- · Seat, door and seatbelt sensors
- Speed coupler SAE J2513
- Self leveling bucket system
- Multiple control option ISO, H pattern and inverted H pattern

Compare technical specifications for this product online at first.green

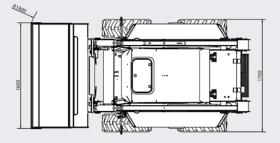
ELISE 700



#### WEIGHTS


Rated operating weight	2 800 kg
Total weight of the loader	3 500 kg

HYDRAULICS	
Hydraulic oil pressure	180 Bar
Hydraulic oil flow	<b>65</b> l/min
Hydraulic oil reservoir	40





# With a wide range of attachments.



Hammer

Auger

... plus 34 other attachments on first.green



For more FIRSTGREEN products, visit **first.green** 

+420 737 633 733, info@first.green